

# WHY BUY A FIRE CHIEF FURNACE?

Fire Chief Furnaces are built to the highest standards of manufacturing excellence. We have listened to the constructive critique of our loyal customers for 30 years. Who knows better than the consumer? Our units are built to stand the test of time using the best materials in the industry. Our Saint Louis-based company produces the #1 wood/coal forced-air furnace in America. Don't take our word, ask a satisfied owner of a Fire Chief.



#### Easy to Use & Maintain

Fire Chief furnaces are designed with ease-of-use in mind. Over the years we've perfected our furnaces so you can heat your home without worry or complications. The pre-wired electrical system is easy to attach - saving time and money. Many of our units come standard with automatic draft control, digital wall thermostat and take a  $20 \times 25 \times 1$  filter. More than 95% of our furnaces are installed by the homeowner.

## Maximum Efficiency & Maximum Heat

Fire Chief furnaces have the strongest blower in the industry (1/3-horsepower compared with the industry standard 1/8-horsepower and 1/10-horsepower units). Fire Chief delivers faster and stronger air flow. Our unique secondary combustion chamber ensures higher efficiency, re-burning wood gases and smoke. Our multi-directional cast iron baffle directs combustion air above and below the grates to create maximum efficiency. In addition, burning wood (a natural resource) reduces greenhouse gas emissions caused by burning costly fossil fuels such as oil, propane, and gas.

### Highest Quality Standards

Fire Chief has the best warranty in the industry. Our unique 360° rotating cast iron roller grate system, on premium indoor models, allows for separation of fine ash and carries a limited lifetime warranty. Our blower motors have a 2 year warranty and our air tight fireboxes, continuously welded inside and outside, have a 5 year warranty. Fire Chief is made entirely in the USA. All furnaces are tested to UL391 standard by Intertek. For our outdoor units, the patented heat release mechanism protects Fire Chief's electrical system during power outages.

#### Reliable Support Network

We partner with our dealer network which provides training and support throughout the season. Fire Chief does not outsource Customer Technical Support services. Our toll free number is answered by a trained support team member in St. Louis, Missouri.

#### FC450 INDOOR

WOOD & COAL BURNING - TESTED TO UL391

HEATING AREA = 1500-2000 SQ FT

MAXIMUM BTUs = 100,000

LOG SIZE = 22"

FIREBOX = 7.1 CUBIC FT

**BLOWER CAPACITY = 1500 CFM** 

FIREBOX = 5 YEAR WARRANTY

STANDARD FILTER BOX = 20"x25"x1"

BI-METAL THERMOSTAT DRAFT CONTROL

PRE-WIRED FOR EASY ASSEMBLY

SHIPPING WEIGHT = 505 LBS



#### FC500E / FC700E / FC1100E INDOOR

WOOD & COAL BURNING - TESTED TO UL391

HEATING AREA = 1500-2000 SQ FT (FC500E)

2500-3500 SQ FT (FC700E) 3500-5000 SQ FT (FC1100E)

LOG SIZE = 22" (FC500E) 28" (FC700E) 34" (FC1100E)

FIREBOX = 7.1 CUBIC FT (FC500E)

8.9 CUBIC FT (FC700E)

11.3 CUBIC FT (FC1100E)

BLOWER CAPACITY = 1200, 1500, 1800 CFM

CAST IRON ROLLER GRATES = LIFETIME WARRANTY

SECONDARY COMBUSTION CHAMBER

FIREBOX = 5 YEAR WARRANTY

MAXIMUM BTUs = 100,000 (FC500E) 150,000 (FC700E)

200,000 (FC1100E) STANDARD FILTER BOX = 20"x25"x1"

SHIPPING WEIGHT = 555 LBS (FC500E) 615 LBS (FC700E)

DIGITAL WALL THERMOSTAT DRAFT CONTROL

705 LBS (FC1100E)

PRE-WIRED FOR EASY ASSEMBLY



#### FCOS1800D OUTDOOR

WOOD BURNING - TESTED TO UL391 HEATING AREA = 1500-2500 SQ FT

MAXIMUM BTUs = 140.000

LOG SIZE = 28"

FIREBOX = 8.9 CUBIC FT

BLOWER CAPACITY = 1800 CFM

FIREBOX = LIMITED 5 YEAR WARRANTY

DIGITAL WALL THERMOSTAT DRAFT CONTROL

PRE-WIRED FOR EASY ASSEMBLY

SECONDARY COMBUSTION CHAMBER

SHIPPING WEIGHT = 780 LBS

25 FT FLEX HEAT DUCT



#### FCOS2200D OUTDOOR

WOOD BURNING - TESTED TO UL391

HEATING AREA = 2500-3500 SQ FT

MAXIMUM BTUs = 180,000

LOG SIZE = 32"

FIREBOX = 10.8 CUBIC FT

BLOWER CAPACITY = 1800 CFM

FIREBOX = LIMITED 5 YEAR WARRANTY

DIGITAL WALL THERMOSTAT DRAFT CONTROL

PRE-WIRED FOR EASY ASSEMBLY

SECONDARY COMBUSTION CHAMBER

SHIPPING WEIGHT = 865 LBS

25 FT FLEX HEAT DUCT



#### MODEL FC450 BTUs (maximum) 100.000 APPROX. HEATING (sq. ft.) 1500-2000 LOG SIZE 22" FIRE BOX VOLUME 7.1 CU. FT. **BLOWER CAPACITY** 1500 CFM DOOR SIZE 13"x14" 6" FLUE SIZE PLENUM SIZE 10" ROUND HEIGHT TO CENTER OF FLUE COLLAR 44.5" FILTER SIZE 20"x25"x1" HEIGHT 50.5" WIDTH 26" 26" DEPTH (with filter box) SHIPPING WEIGHT 505 LBS. WARRANTY - FIREBOX **5 YEAR LIMITED**

**5 YEAR LIMITED** 



#### **FURNACE FEATURES**

Wood Grate System

WARRANTY - GRATES & CASTING

- Prewired Electrical System
- 1/3 Horsepower 1500 CFM Blower Motor
- Filter Box Standard
- Heavy Gauge Steel, Continuously Welded Fire Box
- Manually Controlled Draft System
- Adjustable Bi-Metal Thermostat, which Provides Automatic Control for Combustion

#### **ACCESSORIES**



10" BACK DRAFT DAMPER

AM-BD10



10" GALVANIZED ELBOW

SNG90-10

10"x 24" GALVANIZED PIPE

SNGP24x10

MODEL	FC500E	FC700E	FC1100E
BTUs (maximum)	100,000 APPROX.	150,000 APPROX.	200,000 APPROX.
HEATING (sq. ft.)	1500-2000	2500-3500	3500-5000
LOG SIZE	22"	28"	34"
FIRE BOX VOLUME	7.1 CU. FT.	8.9 CU. FT.	11.3 CU. FT.
DIGITAL THERMOSTAT	INCLUDED	INCLUDED	INCLUDED
INDUCTION DRAFT BLOWER	50 CFM	50 CFM	50 CFM
3-SPEED BLOWER CAPACITY	1200, 1500, 1800 CFM	1200, 1500, 1800 CFM	1200, 1500, 1800 CFM
DOOR SIZE	13"x14"	13"x14"	13"x14"
FLUE SIZE	6"	6"	8"
PLENUM SIZE	12" ROUND	12" ROUND	12" ROUND
HEIGHT TO CENTER OF FLUE COLLAR	44.5"	44.5"	44.5"
FILTER SIZE	20"x25"x1"	20"x25"x1"	20"x25"x1"
HEIGHT	50.5"	50.5"	50.5"
WIDTH	26"	26"	26"
DEPTH (with filter box)	26"	31"	39"
SHIPPING WEIGHT	555 LBS.	615 LBS.	705 LBS.
WARRANTY - FIREBOX	5 YEAR	5 YEAR	5 YEAR
WARRANTY - GRATES & CASTING	LIFETIME	LIFETIME	LIFETIME

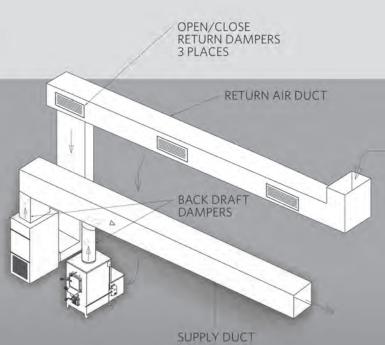
#### **ACCESSORIES**





12"x 24" GALVANIZED PIPE SNG24X12

# TYPICAL INDOOR FURNACE INSTALLATION

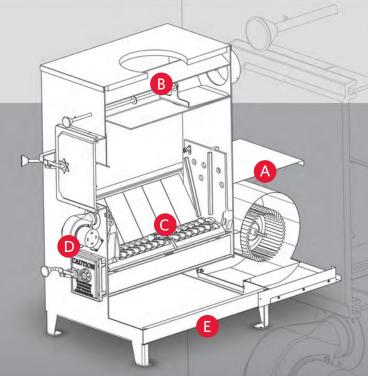




- Best Warranty in the Industry
- 360° Cast Iron Roller Grate
- Prewired Electrical System
- 1/3 Horsepower 3-Speed Blower Motor
- Filter Box Standard
- 7 & 10 Gauge Steel Fire Box
- Secondary Combustion Chamber
- Thermostatically Controlled Draft System

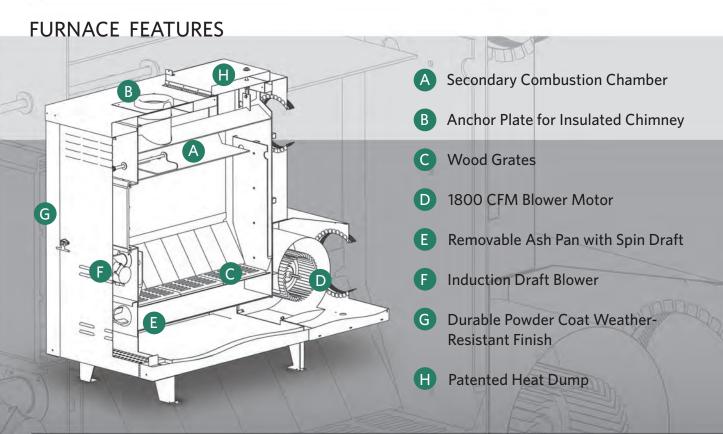







- A Standard Filter Box (Blower Motor)
- B Secondary Combustion Chamber
- C 360° Cast Iron Roller Grate
- D Induction Draft Blower
- E Insulated Sides

MODEL	FC0S1800D	FCOS2200D	
BTUs (maximum)	140,000 APPROX.	180,000 APPROX.	
HEATING (sq. ft.)	1500-2500	2500-3500	
LOG SIZE	28"	32"	
FIRE BOX VOLUME DIGITAL THERMOSTAT INDUCTION DRAFT BLOWER	8.9 CU. FT. INCLUDED 50 CFM	9.00 CU. FT. INCLUDED 50 CFM	
BLOWER CAPACITY	1800 CFM	1800 CFM	
DOOR SIZE	13"x14"	13"x14"	
FLUE SIZE	6"	6"	
HOT AIR SUPPLY	10" ROUND	10" ROUND	
HEIGHT	59"	59"	
WIDTH	30"	30"	
DEPTH (w/blower housing) SHIPPING WEIGHT COLD AIR RETURN	59" 780 LBS. 12"ROUND	65" 865 LBS. 12"ROUND	
WARRANTY - FIREBOX	5 YEAR LIMITED	5 YEAR LIMITED	
WARRANTY - GRATES & CASTING	5 YEAR LIMITED	5 YEAR LIMITED	
10" INSULATED HEAT DUCT	25 FT.	25 FT.	





- Patented Heat Dump
- Prewired Electrical System
- 7 & 10 Gauge Steel Fire Box
- Secondary Combustion Chamber
- Thermostatically Controlled Draft System
- 1/3 Horsepower 1800 CFM Blower Motor

10"x 24" GALVANIZED PIPE SNGP24x10

12"x 24" GALVANIZED PIPE

SNGP24x12

#### **ACCESSORIES**



10" BACK DRAFT DAMPER

AM-BD10

12" BACK DRAFT DAMPER

AM-BD12



10" GALVANIZED ELBOW

SNG90-10

12" GALVANIZED ELBOW

SNG90-12



10" MANUAL BACK DRAFT DAMPER

AM-MD10

12" MANUAL BACK DRAFT DAMPER

AM-MD12



10" STARTER COLLAR

SNGCLR10

12" STARTER COLLAR

**SNGCLR08** SNGCLR12



RETURN AIR FILTER BOX

**FCOSFB** 

- filter size 16"x20"x1" - interior use only



MOBILE HOME KIT **FCMHK** 





#### **CHIMNEY COVERS**

Protect your chimney from cracks and deterioration and keep it free from pests and debris. Single Flue and Multi-Flue available. Heavy Duty construction available in Copper, Stainless Steel and Galvanized Steel. Limited lifetime warranty for Copper and Stainless Steel, 7 year warranty on Galvanized Steel.

Custom-Made Aluminum Chimney Covers also available. Call 1-800-325-7076.



Protect your floors or walls from intense heat, hot coals and ashes. Use under heating appliances, on the wall behind the appliance, or in front of your fireplace. These UL1618 Type 2 Stoveboards are available in 4 updated patterns.



#### **LOG RACKS & COVERS**

Cure your wood to produce maximum BTUs during the heating season. Available in a variety of styles and adjustable sizes, constructed of heavy-duty tubular or 1.25" square 16 gauge steel, with a black powder coat finish that resists chipping and corrosion. Easy to assemble. Log rack covers also available.



# RODUCTES

800-325-7076

WWW.HYCCOMPANY.COM

#### **FIREPLACE GRATES**

Enhance the look and usefulness of your fireplace with these heavy-duty cast iron and steel bar grates. They are offered in a variety of styles and sizes to suit every taste and fireplace size.





#### **FLEX LINER KIT**

Highly recommended to protect your home from flue fires and creosote build up, the flex liner kit is made from 7-ply 316 stainless steel to provide superior strength and durability. Corrugated construction allows for expansion and contraction during heat up and cool down periods. Limited lifetime warranty.



#### **CLASS "A" CHIMNEY**

ShelterPro Chimney is designed to handle temperatures up to 2100°F with superior durability and safety. The inner liner and outer casing are made from outstanding grade 304 stainless steel, designed to prevent corrosion and keep out moisture. Premium fiber insulation ensures minimal loss of heat. Offered in 6" and 8" diameters and a variety of lengths, includes a lifetime warranty.



