# Montecito Estate™ CAT

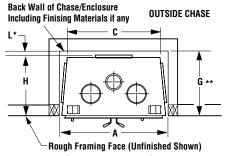
# **EPA Wood Fireplaces Specifications**

PRODUCT REFERENCE INFORMATION Model: Montecito Estate CAT Cat. No. F2845

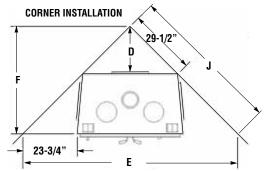
Weight	520 lbs
Firebox W x H x D	31" x 14-1/2"
measured in front	x 14"

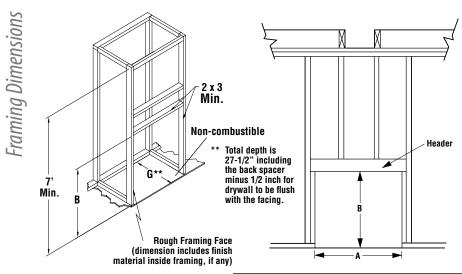
FRAMING DIMENSIONS Fireplace Opening Width		
A <b>①</b>	46-1/4"	1175 mm
В	50"	1270 mm
C	42-3/4"	1086 mm
D	20-7/8"	530 mm
E	93-7/8"	2384 mm
F	47"	1194 mm
G**	27-1/2"	699 mm
Н	26-3/4"	680 mm
J	66-3/8"	1686 mm
L*	1"	26 mm

1 The front framing width (A= 46-1/4") will need to be 47" before pushing the fireplace into



\* Zero Clearance From Back Spacer to Wall





# Listing Information

Fireplace Dimensions



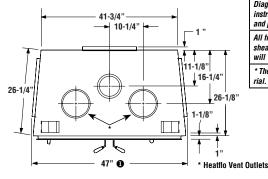
Report No. 16-150

Listed to ULC-S610 & UL-127

EPA certification test emission value 1.3 g/hr per 2020

> 5-5/8"→ 20-1/8"

15



# Notes

 ${\it Diagrams, illustrations and photographs are not to scale-consult installation}$ instructions. Product designs, materials, dimensions, specifications, colors and prices are subject to change or discontinuance without notice.

All framing dimensions calculated for 1/2" dry wall at the fireplace face. If sheathing the chase or finishing with other thickness materials, calculations

\* The fireplace must not be in contact with any insulation or loose filling material. Cover the insulation with drywall panels around the fireplace.

## **INSTALLATION ACCESSORIES**

- 7" diameter chimney United States Model IHP Snap-Pak, including:
  - Chimney lengths
  - Elbows (where necessary)
  - Associated components as per these installation instructions
    7" diameter chimney - Canada

Models ASHT® & S2100 manufactured by Security Chimneys® or DuraTech Canada (DTC) manufactured by DuraVent only, including:

- Chimney lengths
  Elbows (where necessary)
- Associated components as per these installation instructions & instructions provided by the venting manufacturer

# Decorative Door - Required (Order Separately)

28-1/2"

3

5-5/8

10-3/8"

(Order Separately)
- Available in Black or Hammered Steel
Front Facade kit - Required
(Order Separately)
- Available in Black or Hammered Steel
UZY5 Blower (included)
VRUW Blower Speed Control (included)

Outside air kit (Included)

Forced Air Kit (optional)

P/N 901004-01 REV. NC 07/2019

28-1/2

4-1/4

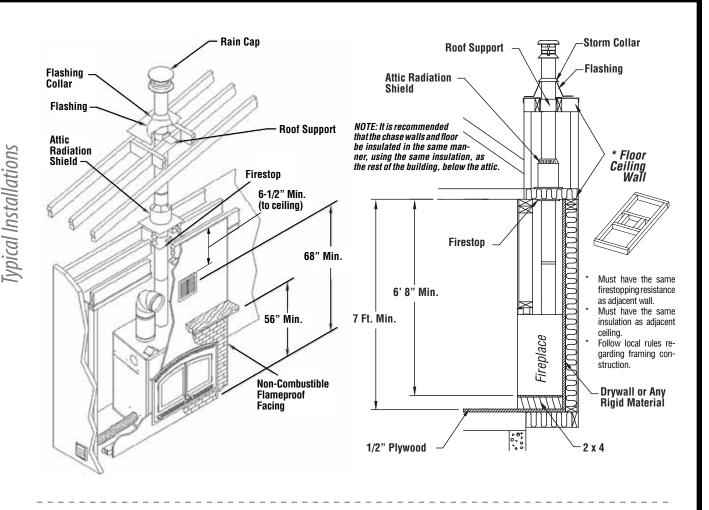


31

43-1/4

Page 1 of 2

# **Montecito Estate™ CAT**



# **CLEARANCE TO COMBUSTIBLES**

The following clearances meet the minimum requirements for a safe installation:

Side wall: (fireplace front): 24" (457 mm) measured from the fireplace side.

Ceiling: 6' 8" (2032 mm) measured from the base of the fireplace.

# Fireplace enclosure:

Combustible Clearances

Bottom: 0" to Non-combustible floor

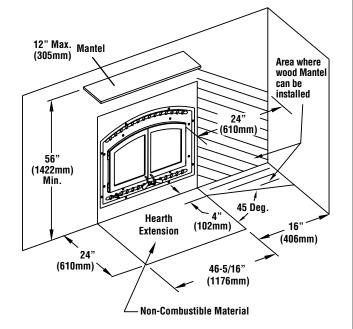
Side: 0" to standoff Back: 0" to standoff

Top: Do not fill the space above the fireplace with any material (Except

the wood framing)

**Chimney:** 2" (50 mm)

Mantel: 56" (1422 mm) measured from the base of the fireplace.



Printed in U.S.A. © 2019 Innovative Hearth Products P/N 901004-01 REV. NC 07/2019



Page 2 of 2