

BLT-IN-5124 SPECIFICATIONS

BLT-IN 5124 SERIESFireplace Features

- Can be built-in or wall mount
- Featuring LED light technology
- No heater
- No fan
- Surround can be nearly flush against the wall
- 12 Volt
- Remote control for turning the flame on or off (included)
- Easy to reach manual controls
- Comes with three colours of fire glass media

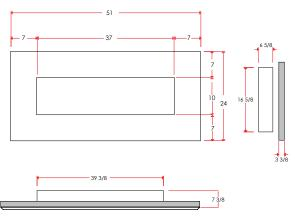


| Volts | 12 |
|-----------------------------------|---------------------------------|
| Amps | 0.2 |
| Watts | 10.5 |
| LED Lights | 5 each 5 watt 25 watts total |
| Rotor Motor | 1 at 5 watts |
| Height, Width, Depth | 16 5/8 x 39 3/8 x 6 5/8 |
| Glass Viewing Opening | 37 w x 10 h |
| Concrete Surround | 51 w x 24 h x 3-3/8 d |
| Shipping Size Unit Concrete Front | 40 x 7 x 22 55 x 6 x 27 |
| Shipping Weight Unit | 27 lbs. |
| Concrete Front | 90 lbs. |
| Plug Location | Right Side |
| Cord Length | 76" |
| | |

Enduring & Unique.

Amantii's realistic flame and larger flame viewing area are standard for this 51" unit. The fireplace unit can be recessed into an opening leaving the 3-3/8" depth concrete face sitting nearly flush against the wall. Included in the box is our new selection of three colours of fire glass media.

The BLT-IN-5124 is designed to be wall mounted or built-in.



The fireplace unit can be recessed into an opening leaving the 3-3/8" depth concrete face sitting nearly flush against the wall. (There will be a 1/8" gap between the wall and the surround provided the unit is 2-3/4" out of the wall when installed)

TIMELESS FINISH

Amantii is pleased to introduce our new line of hand-poured concrete surrounds. Our surrounds are beautiful to look at, transforming any space and providing years of enjoyment. Part of the unique quality of concrete is that textures and irregularities are part of its charm. As such it is not uncommon to find slight surface irregularities and colour variations from piece to piece. Each piece is cast by hand and the finest colour pigments have been used for the optimal in colour consistency. The Artisan surrounds are available in two styles; the Moderno and the Classico, and two colours; Venetian Grey and Tuscan Cream.



ARTISAN CONCRETE FACE STYLE & COLOUR OPTIONS

Styles:



Classico - Natural finish only



Moderno - Honed finish only

Colours in each Finish:



Venetian Gray - Natural Finish



Tuscan Cream - Natural Finish




Venetian Gray - Honed Finish



Tuscan Cream - Honed Finish



AMANTII PRODUCT LINE








Wall Mount & Built-In Electric Fireplaces

Designer Series Electric Fireplaces

Zero Clearance & Inserts Electric Fireplaces

Amantii produces a unique brand of electric fireplaces that combine the best elements of modern technology and traditional charm. Visit us at www.amantii.com.



MSRP Part Number Description

WM-BI DESIGNER SERIES

WM-BI PROGRAMMABLE THERMOSTAT WITH ADVANCED FLAME PRESENTATION WALL MOUNT OR BUILT-IN W/LED LIGHT, HEATER WITH FAN

WM-BI-43-5123-GALLERYWHITE WM-BI-43-5123-CANDYAPPLERED WM-BI-43-5123-COASTALBLUE WM-BI-43-5123-ARCHITECTSGRAY WM-BI-43-5123-MODERNAUBURN WM-BI-43-5123-MATTEBLACK

43" Electric Unit with 51" x 23" Gallery White Steel Surround 43" Electric Unit with 51" x 23" Candy Apple Red Steel Surround 43" Electric Unit with 51" x 23" Coastal Blue Steel Surround 43" Electric Unit with 51" x 23" Architects Gray Steel Surround 43" Electric Unit with 51" x 23" Modern Auburn Steel Surround 43" Electric Unit with 51" x 23" Matte Black Steel Surround

WALL MOUNT SERIES

WALL MOUNT UNITS W/INCANDESCENT LIGHT, HEATER WITH FAN

REAL STONE FACED UNITS

WM-38-BLKGRANITE WM-38-GREYLIMESTONE WM-38-TRAVERTINE

WM-58-BLKGRANITE WM-58-GREYLIMESTONE WM-58-TRAVERTINE

DESIGNER STEEL SERIES

WM-62-METALLICBLACK WM-62-TEXTUREDBLACK WM-62-CANDYAPPLERED WM-62-COASTALBLUE

WM-102-METALLICBLACK

38" Electric Fireplace w/ Black Granite

38" Electric Fireplace w/ Grey Limestone

38" Electric Fireplace w/ Honey Travertine

58" Electric Fireplace w/ Black Granite

58" Electric Fireplace w/ Grey Limestone

58" Electric Fireplace w/ Honey Travertine

62" Electric Fireplace w/ Metallic Black Steel Front

62" Electric Fireplace w/ Textured Black Steel Front

62" Electric Fireplace w/ Candy Apple Red Steel Front

62" Electric Fireplace w/Coastal Blue Steel Front

102" Electric Fireplace w/ Metallic Black Steel Front

BUILT-IN SERIES

WALL MOUNT OR BUILT-IN W/LED LIGHT, NO HEATER, NO FAN

REAL STONE FACED UNITS

BLT-IN-38-BLKGRANITE BLT-IN-38-GREYLIMESTONE BLT-IN-38-TRAVERTINE

BLT-IN-58-BLKGRANITE BLT-IN-58-GREYLIMESTONE BLT-IN-58-TRAVERTINE

DESIGNER STEEL SERIES

BLT-IN-62-METALLICBLACK BLT-IN-62-TEXTUREDBLACK BLT-IN-62-CANDYAPPLERED BLT-IN-62-COASTALBLUE

ARTISAN CONCRETE FACED SERIES

BLT-IN-5124-CLASSICO-TUSCANCREAM BLT-IN-5124-CLASSICO-VENETIANGREY BLT-IN-5124-MODERNO-TUSCANCREAM BLT-IN-5124-MODERNO-VENETIANGREY 38" Electric Fireplace w/ Black Granite

38" Electric Fireplace w/ Grey Limestone

38" Electric Fireplace w/ Honey Travertine

58" Electric Fireplace w/ Black Granite

58" Electric Fireplace w/ Grey Limestone 58" Electric Fireplace w/ Honey Travertine

39 3/8" Electric Unit with 62" x 24 3/8" Metallic Black Steel Surround

39 3/8" Electric Unit with 62" x 24 3/8" Textured Black Steel Surround 39 3/8" Electric Unit with 62" x 24 3/8" Red Steel Surround 39 3/8" Electric Unit with 62" x 24 3/8" Blue Steel Surround

39 3/8" Unit w/ 51" x 24" Tuscan Cream Natural Concrete Surround

39 3/8" Unit w/ 51" x 24" Venetian Grey Natural Concrete Surround

39 3/8" Unit w/ 51" x 24" Tuscan Cream Honed Concrete Surround 39 3/8" Unit w/ 51" X 24" Venetian Grey Honed Concrete Surround

Phone: 888.406.8764 Fax: 877.498.4206 Web site: www.amantii.com

Distributed By:





